



Disruption Characteristics with a Warm LLD

S. P. Gerhardt, J.M. Canik, M. Jaworski, A. McLean

This presentation if for discussion only.

NSTX 2010 Research Forum LR TSG Breakout Session Dec. 2nd, 2009

1 Day Allocation in MS TSG



Culham Sci Ctr

U St. Andrews

York U

Chubu U

Fukui U

Hyogo U

Kyoto U

Kyushu U

Niigata U

U Tokyo

Hebrew U

Ioffe Inst

TRINITI

KBSI

KAIST

ASIPP

POSTECH

IPP, Jülich

U Quebec

ENEA. Frascati

CEA, Cadarache

IPP, Garching

ASCR, Czech Rep

RRC Kurchatov Inst

JAEA

Kvushu Tokai U

Hiroshima U

College W&M **Colorado Sch Mines** Columbia U **CompX General Atomics** INEL **Johns Hopkins U** LANL LLNL Lodestar MIT **Nova Photonics New York U Old Dominion U ORNL PPPL PSI** Princeton U **Purdue U** SNL Think Tank, Inc. **UC Davis UC Irvine UCLA UCSD U** Colorado **U Illinois U Maryland U** Rochester

U Washington

U Wisconsin

Overview

Background

- Halo currents occur when the plasma comes in contact with the vessel/FW/divertor during a vertical displacement event (VDE).
- These currents cause a vertical JxB force that can break the tokamak.
 - Sideways forces also observed (forces not presently measurable in NSTX).
- New halo current diagnostics in 2010 should allow improved measurements.
 - Fast IR thermography is a side benefit.
- Impact of liquid lithium surface on disruption dynamics is important for overall LLD understanding

Goals

- Determine how the presence of a hot Li surface impacts the disruption behavior.
 - Low ionization potential of Li may keep plasma cooler, speeding the I_P quench rates and increasing or reducing HCs.
 - Modifications to disruption behavior with recycling/pumping surface (He vs. D₂)
- Potential side benefits (?): thermal loading, lithium expulsion measurements, evaporative barrier.

Contributes to

- Overall understanding of how Li modifies important tokamak physics.
- NSTX disruption database expansion to include effects of lithium


"Super-Tile" May Also Provide Important Data for HC and CQ Studies


- 99 Pins
 - 33 Rows
 - 3 Columns
- Configurable as 33 triple probes.
- Estimate T_e and n_e in the halo?
- Critical for understanding halo currents.



Halo Current Measurement Toroidal Coverage Expanded for 2010

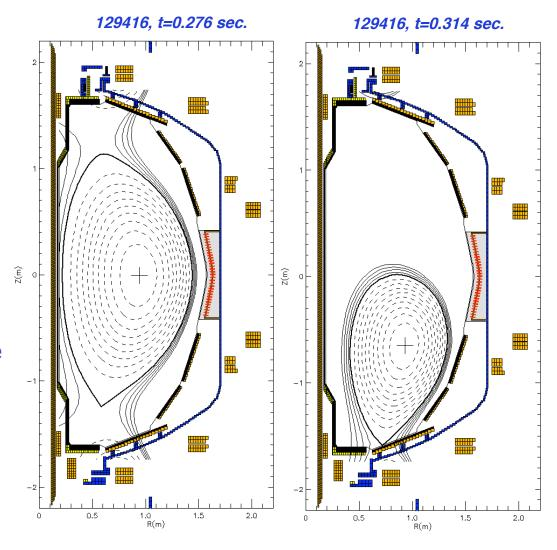
Super Tile
Shunt Tiles
LLD Centerpost Rogowski
LLD Gap Bias Tiles





Suggested Discharge For These Studies

- Moderate triangularity Ohmic discharge.
- Induce VDE by turning off vertical position control.
 - Force down with an offset voltage on the radial field coils.
- Had been shown to be flexible:
 - Runs in D₂ or He
 - Runs over reasonable range of B_T and I_P (XP-833).
 - Takes 2-4 MW of NBI.
- Tends to land right on LLD.
 - Difficult to make downward VDEs that don't do this.



Run Plan (1/2 day ?)

- Scan the configuration, see how Li changes things.
 - "configuration"={Shape,I_P, B_T, Offset Voltage}
 - Most likely scan will be $I_p=500,600,700$ kA, maybe also $B_T=0.4,0.5T$
- Repeat each case in D₂ vs. He.
 - Recycling surface vs. pumping surface.
 - Will pumpout result in a hotter plasma in the D₂ case?
- Check the standard things:
 - Are halo currents larger or smaller with Li?
 - Has the current quench duration changed?
 - How do the halo/boundary temperature and density change?
 - Is the VDE growth rate the same?
- Operations/diagnostics issues:
 - How much evaporation required between shots?
 - Can we measure/estimate Li leaving the tray?

Backup



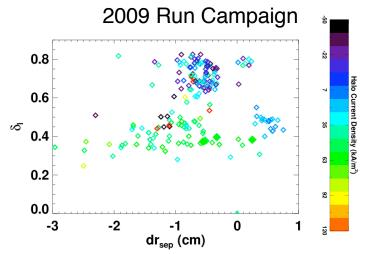
LLD Will Collect Substantial Halo Currents from Inadvertent VDEs

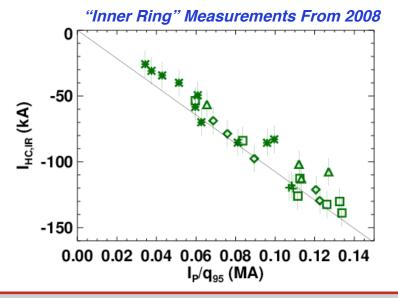
- Current density measured from shunt tiles in outboard divertor.
- LLD Area is ~1m², divided into four quadrants.
 - $A=2\pi R\delta R=2\pi \cdot 0.78 \cdot 0.2=1m^2$
- Halo currents of 20-30 kA/segment should be assumed for the rare worst case.
 - Caveat, need to carefully look at the data for these worst cases.

Strategy for this XP:

- Compile statistics for disruption/VDE dynamics during the 1st half of the run.
- Develop baseline for "worst-case" disruptions in 2010.
 - Find I_p & B_T combinations that lead to HCs less than the worst case bounds.
 - Scans only in this range!

Halo Current Density vs. triangularity and dr_{sep}







Run Plan (Cold LLD), 1/2 day

- Establish reference discharge: Ohmic 129416 is a template (3 shots)
 - Switch to D₂ in order to be compatible with LLD pumping.
 - Reduce the plasma current to fit in the allowed HC limits
- Complete one or both of the following scans:
 - $-q_{95}$ scan via I_P and B_T variations. (5 shots)
 - Downward velocity scan via offset voltage variation. (3 shots)
- May also try a few shots with NBI (3 shots)
 - Test observation in many devices that NB shots have lower HCs than Ohmic.
- Goal: Characterize the HCs
 - TPF vs. HCF for deliberate VDEs.
 - I_P and B_T scaling with more diagnostics (limited in 2008 data set).
 - Achieve good benchmark cases for ITER TA testing.
- This data is useful even without step 2.



Halo Current Diagnostics in NSTX Have Been Continually Upgraded

3 Rogowskis on the Center Column (pre-2008)

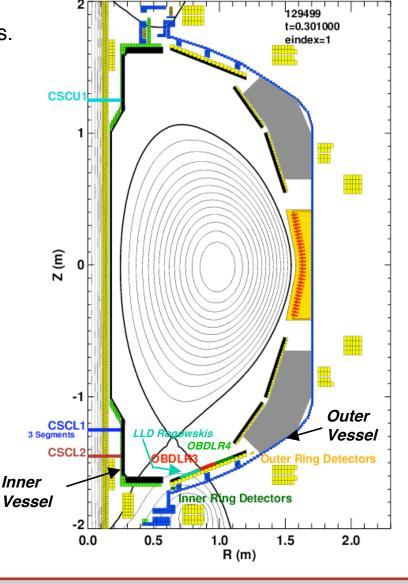
- One rogowski (CSCL1) broken into three segments.
- The other two (CSCL2 and CSCU1) continuous
 Arrays of Toroidal Field Sensors (2008)
- Poloidal current flowing in vessel wall
- One array of 6 sensors near CHI gap (Inner Ring)
- One array of 6 sensors between outboard divertor (OBD) and secondary passive plate (SPP) (Outer Ring)

Arrays of Instrumented Tiles (2009)

- 4 Tiles in row 3 of the outboard divertor (OBDLR3)
- 90° Toroidal Separation
- Highly localized measurements of the current Improved Instrumented Tiles and LLD (2010)
- 6 Tiles in row 3 of the outboard divertor (OBDLR3)
- 6 Tiles in row 3 of the outboard divertor (OBDLR4)
- 4 Rogowskis on the LLD centerposts
- Bias Electrodes in LLD Diagnostic Gap Tiles

NSTX has isolated inner and outer vacuum vessels.

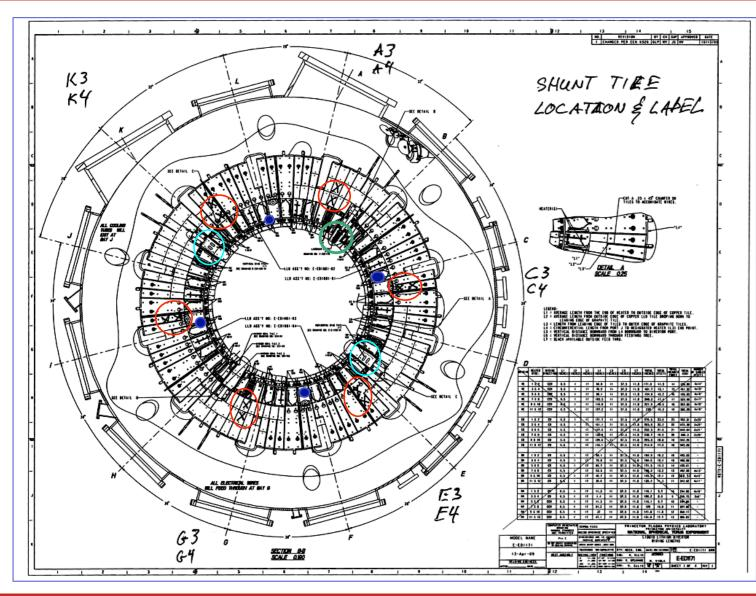
Only connection between them is via buss-work at the vessel bottom.



Diagnostics

- Halo current detection.
- Fast equilibrium reconstruction.
- Fast visible camera viewing divertor region.
- Fast IR camera viewing the divertor region.
 - New fast TCs?
- USXR (horizontal and a vertical cameras) viewing the lower divertor.
- Triple Langmuir probes in the super-tile for T_e, n_e measurements.

Halo Current Measurement Toroidal Coverage Expanded for 2010



Super Tile
Shunt Tiles
LLD
Centerpost
Rogowski
LLD Gap
Bias Tiles